# AccuPower<sup>®</sup> Pfu PCR PreMix

# I. Introduction

The *AccuPower*<sup>®</sup> Pfu PCR PreMix contains Pfu DNA polymerase, dNTPs, and reaction buffer in a premixed format that is freezedried into individual tubes. Patented chemical stabilizer maintains the activity of the premixture for over a month even when stored at room temperature(25°C) and over 2 years in the freezer.

# II. Advantages

# · High fidelity

AccuPower® Pfu PCR PreMix has a high accuracy activity.( error rate=1.9 x10<sup>-6</sup>)

# • High purity

AccuPower<sup>®</sup> Pfu PCR PreMix a high purity using polymerase, which passed E.coli genomic DNA contamination test. (template free PCR achievement done by E.coli genome detection primer.)

### Stability

AccuPower<sup>®</sup> Pfu PCR PreMix contains a stabilizer (Patented in US and Korea), which can maintain the stability of the polymerase up to 2 years at -20°C, for over a month at room temperature, and for 20 minutes at 94°C. Also, pre-denaturation during PCR has no effects on the activity of the DNA polymerase.

# · Reproducibility

AccuPower<sup>®</sup> Pfu PCR PreMix has been batch produced using strict Q.C. procedures. Errors that often occur during mass production have been completely eliminated and our current batch processing system allows the most accurate and reproducible end products.

#### • Simplicity

The fewer manual steps allow reduction in potential errors. Each tube contains tracking dye and precipitant for agarose gel electrophoresis, eliminating the needs for a separate loading buffer.

# III. Application

AccuPower<sup>®</sup> Pfu PCR PreMix is recommended for use in Polymerase Chain Reaction(PCR), primer extension reactions, Gene Synthesis, site-directed mutagenesis and other applications that demands high fidelity.

# **IV.** Contents

Reaction size	20 µl reaction	50 µl reaction
Pfu DNA polymerase	1 U	2.5 U
Each:dNTP(dATP, dCTP, dGTP, dTTP)	250 µM	250 µM
10X reaction buffer Stabilizer and tracking dye	2ul	5ul

### V. Experimental Protocol

- 1. Add template DNA and primers to AccuPower® Pfu PCR PreMix tube.
- 2. Concentration of template DNA and primer.

Reaction size	20 µl reaction	50 µl reaction
Template DNA	1 ~ 100 ng	1 ~100 ng
Primer	5 ~2 0 pmole	10 ~ 50 pmole

- 3. Add distilled water to the reaction tubes to a total volume of  $20\mu$ I or  $50\mu$ I.
- 4. Dissolve the lyophilized blue pellet by vortexing, and briefly spin down .
- 5. Perform PCR of samples.
- 6. Load samples on agarose gel without adding a loading-dye mixture, and perform electrophoresis.

# VI. PCR Cycling condition

1. Typical PCR amplification.

	_		
Step	Temperature	Time	Number of cycles
Initial Denaturation	94°C	2~5min	1cycle
Denaturation	94°C	0.5~1min	
Annealing	42~65°C	0.5~1min	25~35cycle
Extension	72°C	1~2min	
Final Extension	72°C	5min	1cycle

2. The extension time of Pfu PCR PreMix is needed approximately 1~2minutes for every 1kb to be amplified.

3. In case of long PCR, it is recommended to use two-step PCR methods of denaturation step(94°C for 30sec) and annealing/extension step(68°C for 1~2min/1kb).

# AccuPower<sup>®</sup> Pfu PCR PreMix

# VII.Quality test

1. Template Range & Sensitivity test

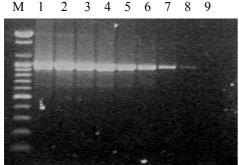
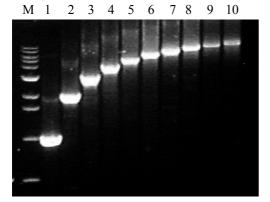


Fig 1. Test of working range & sensitivity of Pfu PCR PreMix for Lambda DNA template.

M : 100bp DNA Ladder	Line 1 : 100ng
Line 2 : 10ng	Line 3 : 1ng
Line 4 : 100pg	Line 5 : 10pg
Line 6 : 1pg	Line 7 : 100fg
Line 8 : 10fg	Line 9 : Template negative

2. Long kb test



- Fig 3. Amplification of Lambda DNA of 1 kb to 10kb with Pfu PCR PreMix
- M: 1kb DNA Ladder
- Line 1 : 1kb fragment Line 2 : 2kb fragment Line 3 : 3kb fragment Line 4 : 4kb fragment Line 5 : 5kb fragment Line 6 : 6kb fragment Line 7 : 7kb fragment Line 8 : 8kb fragment Line 9 : 9kb fragment Line 10 : 10kb fragment

# **VIII. Ordering Information**

#### 5 M 1 2 3 4 6

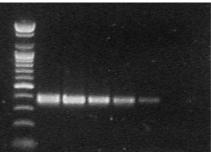


Fig 2. Test of working range & sensitivity of Pfu PCR PreMix for Human DNA template.

Line 1 : 100ng
Line 3 : 1ng
Line 5 : 10pg



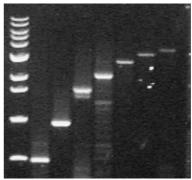


Fig 4. Amplification of Human DNA of 500bp to 3.5kb with Pfu PCR PreMix.

M: 1kb DNA Ladder

- Line 1:0.5kb fragment
- Line 3 : 1.5kb fragment
- Line 5 : 2.5kb fragment
- Line 7: 3.5kb fragment
- Line 2 : 1kb fragment Line 4 : 2kb fragment Line 6 : 3kb fragment

Tube	20ul	K-2022	0.2 ml thin-wall 8-strip tubes with attached cap / 96 tubes
		K-2024	0.2 ml thin-wall 8-strip tubes with attached cap / 480 tubes
	50ul	K-2023	0.2 ml thin-wall 8-strip tubes with attached cap / 96 tubes
		K-2025	0.2 ml thin-wall 8-strip tubes with attached cap / 480 tubes
		K-2027	0.5 ml thin-wall tubes with attached cap / 100 tubes
MasterMix	_	K-2026	1 ml of 2 X Master mix solution