# AccuPower® Taq PCR PreMix

### I. Introduction

The AccuPower® Taq PCR PreMix is a convenient lyophilized PCR master mix containing Taq DNA polymerase, dNTPs, reaction buffer, tracking dye, and patented stabilizer and is aliquoted in 8-strip PCR tubes. The premix retains its activity for over a month at room temperature and is stable for two years in -20°C freezer. AccuPower® Taq PCR PreMix is available with or without tracking dye, depending on your application. If purchased with tracking dye, reactions can be loaded on agarose gels without adding loading buffer.

### **II.** Application

- Routine PCR
- Primer extension
- TA cloning
- Gene sequencing

### **III. Contents**

Reaction volume Component	20 µl reaction	50 $\mu$ l reaction
Taq DNA polymerase	1 U	2.5 U
dNTPs (dATP, dCTP, dGTP, dTTP)	Each 250 μM	Each 250 μM
Reaction buffer, (with 1.5 mM MgCl <sub>2</sub> )	1 X	1 X
Stabilizer and tracking dye1)	Trace	Trace

1) *AccuPower® Taq* PCR PreMix is premixed with Xylene Cyanol. Xylene Cyanol migrates at approximately 4 kb on a 1% agarose gel.

# **IV. Storage**

For long term storage, *AccuPower® Taq* PCR PreMix should be stored at -20°C upon receipt and is stable until the date stated on the label.

# V. Additional Required Materials & Devices

- Thermal cycler for PCR
- Calibrated micropipette
- Sterilized micropipette tips

# **VI. General Precautions**

- Wear gloves throughout experimental set-up to prevent contamination.
- Store positive materials, such as samples and control templates, in separate freezer from the kit.
- Add templates to the reaction mixture in a hood or a spatially separated facility.

## VII. Protocol

- 1. Thaw template DNA and primers before use.
- 2. Add template DNA and primers into the *AccuPower® Taq* PCR PreMix tubes.

<ul> <li>Recommended amount of template and primers</li> </ul>			
Reaction volume		20 $\mu$ l reaction	50 $\mu$ l reaction
Template	Bacteriophage Plasmid DNA	0.1 pg-200 ng	0.1 pg-500 ng
DNA	Total genomic DNA	1-500 ng	1 ng-1 ug
Primer	Forward primer (10 pmol/µl)	0.5-2 μl	1-5 μl
FIIIIei	Reverse primer (10 pmol/µl)	0.5-2 μl	1-5 μl

- Add distilled water into the AccuPower® Taq PCR PreMix tubes to a total volume of 20 μl (K-2601, K-2602) or 50 μl (K-2603, K-2604). Do not calculate any volume for the dried pellet.
- 4. Dissolve the lyophilized blue pellet completely and spin down either by using Bioneer's *ExiSpin* Vortex/Centrifuge (15 second vortex on high followed by 5 second spins at 1,500 rpm x 4 cycles) or by pipetting up and down several times and then briefly spinning down.
- 5. Perform the reaction under the following conditions.

#### • In case of Standard PCR

Step	Temperature	Time	Cycles
Pre-denaturation	95°C	1 min**	1 cycle
Denaturation	95°C	30 sec	
Annealing*	45-65°C	30 sec	25-35 cycles
Extension	72°C	30 sec-1 min/kb	Cycles
Final extension	72°C	Optional. Normally 3~5 min	1 cycle

\* The optimal annealing temperature depends on the melting temperature of the primers.

- \*\* 5 minutes when human DNA is used as a template.
- In case primer's Tm value is higher than 65°C or PCR product size is bigger than 5 kb.

Step	Temperature	Time	Cycles
Pre-denaturation	95°C	1 min*	1 cycle
Denaturation	95°C	30 sec	25-35
Annealing/extension	68°C	1 min/kb	cycles
Final extension	68°C	Optional. Normally 3~5min	1 cycle

\* 5 minutes when human DNA is used as a template.

 Maintain the reaction at 4°C after the completion of amplification. It is recommended to store the sample at -20°C until use.

7. Load 5  $\mu l$  of the reaction mixture directly on agarose gel to analyze the PCR products. If purchased with tracking dye, the

# AccuPower® Tag PCR PreMix

reaction can be directly loaded onto the gel.

### VIII. Experimental Data

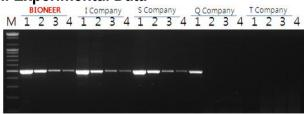


Figure 1. Comparison of PCR amplification efficiency between AccuPower® Tag PCR PreMix from Bioneer and other suppliers' PCR master mix. The cycling conditions for AccuPower® Tag PCR PreMix were 95°C for 5 min, 35 cycles of 95°C for 20 sec, 55°C for 20 sec, and 72°C for 30 sec. PCR reactions using other suppliers' PCR master mix were performed according to each supplier's protocol. Target Gene: IRGC (Immunity-related GTPase family, cinema)

Lane M : 100 bp DNA Ladder (Bioneer, Cat. No. D-1030) Lane 1: 10 ng human DNA Lane 3 : 100 pg human DNA

Lane 2:1 ng human DNA Lane 4 : 10 pg human DNA

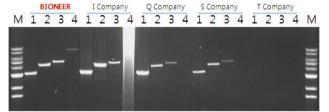


Figure 2. Comparison of PCR amplification of long targets between AccuPower® Tag PCR PreMix from Bioneer and other suppliers' PCR master mix. The cycling conditions for AccuPower® Taq PCR PreMix were 95°C for 5 min, 30 cycles of 95°C for 20 sec, 65°C for 20 sec, and 68°C for 4 min. PCR reactions using other suppliers' PCR master mix were performed according to each supplier's protocol.

- Lane M : 1 kb DNA Ladder (Bioneer, Cat. No. D-1040)
- Lane 1 : 3 kb fragment (human tumor protein p53 gene)
- Lane 2 : 4 kb fragment (human beta globin region)
- Lane 3 : 4.5 kb fragment (human DNA cross-link repair 1A gene)
- Lane 4 : 8 kb fragment (human hemoglobin epsilon 1 gene)

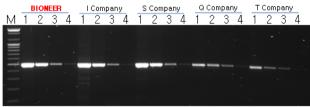


Figure 3. Comparison of PCR amplification efficiency between AccuPower® Tag PCR PreMix from Bioneer and other suppliers' PCR master mix. The cycling conditions for AccuPower® Tag PCR PreMix were 95°C for 5 min, 35 cycles of 95°C for 20 sec, 55°C for 20 sec, and 72°C for 30 sec. PCR reactions using other suppliers' PCR master mix were performed according to each supplier's protocol. Target Gene : Human myc.

Lane M : 100 bp DNA Ladder (Bioneer, Cat. No. D-1030) Lane 1: 10 ng of human total cDNA Lane 2: 1 ng of human total cDNA

Lane 3 : 100 pg of human total cDNA Lane 4 : 10 pg of human total cDNA

# IX. Troubleshooting

### • No product or low yield

Possible Cause	Recommendation
Insufficient template	Increase the amount of template used in PCR. High quality templates are essential for amplification of long targets. Check the purity of template or repeat purification of template.
MgCl <sub>2</sub> concentration is too low	Increase the amount of MgCl <sub>2</sub> concentration in steps.
Primer design is not optimal	Design alternative primers.
Cycle conditions are not optimal	Reduce the annealing temperature. Increase the number of cycles.
Amplification of GC- rich genes	Add 0.5-1 M Betaine or 2-8% DMSO.

#### Product is multi-banded or smeared

Possible Cause	Recommendation
Annealing	Increase annealing temperature according
temperature is too low	to primer length.
Incorrect extension time	Adjust the length of time for the extension step according to the size of the expected PCR product.
Primer design is not optimal	Design alternative primers.
Problems with	Check the concentration, storage
template	conditions, and quality of template.
Too many cycles	Reduce the number of cycles.

#### Products in negative control lane(s)

Possible Cause	Recommendation
Carry-over contamination	Set up PCR reactions in an area separate from that used for PCR product analysis.

### X. Ordering Information

Cat. No.	
K-2601	AccuPower® Taq PCR PreMix, 0.2 ml thin-wall 8-strip tubes with
N-2001	attached cap, 20 µl reaction/tube, 96 tubes
K-2602	AccuPower® Taq PCR PreMix, 0.2 ml thin-wall 8-strip tubes with
N-2002	attached cap, 20 µl reaction/tube,480tubes
K-2603	AccuPower® Taq PCR PreMix, 0.2 ml thin-wall 8-strip tubes with
N-2003	attached cap, 50 µl reaction/tube, 96 tubes
K-2604	AccuPower® Taq PCR PreMix, 0.2 ml thin-wall 8-strip tubes with
N-2004	attached cap, 50 µl reaction/tube,480tubes
K-2609	Taq PCR MasterMix, 2.5ml of 2X Master mix solution